



Li-ion 18650 Cylindrical Battery Specification

MODEL: EC- 25R

Nominal Capacity: 2500 mAh

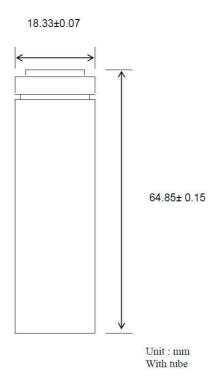
Content

l. MODIFIED LIST	2
2 .Scope	
3. Initial Dimension	3
4.Specification	4
5 General Performance	6
5 Environment Performance	7
7 Safe Characteristic	7
3. CAUTIONS IN USE	7
9. Battery operation instruction	8
10. Period of Warranty	9
11. Other The Chemical Reaction	9
12. Note:	9

2.Scope

This specification describes the basic performance, technical requirement, testing method, warning and caution of the Li- ion Cylindrical rechargeable battery .The specification only applies to

3. Products assembly drawing and size refers to picture

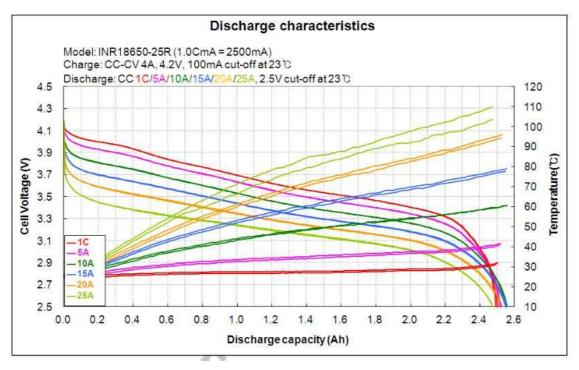


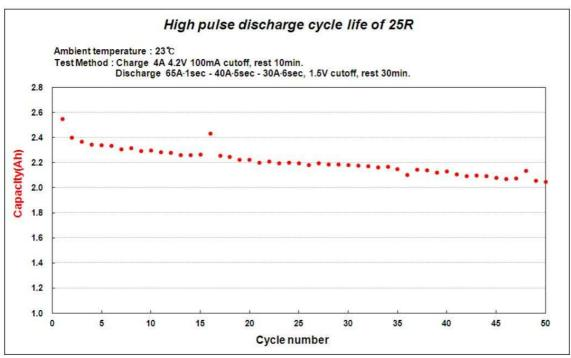
4. Specification / Spezifikation

NO.				
110.	Item	Specifications		
4 1	Typical Capacity / Typ. Kapazität	2500 mAh @ 0.2C Discharge		
4.1	Minimum capacity / Min. Kapazität	2450 mAh @ 0.2C Discharge		
4.2	Nominal voltage / Nominale Spannung	3.6V		
4.3	Standard Charge / Standartladen	CC/CV,0.2C5A, 4.20V		
4.4	Standard Discharge / Standartentladen	CC,0.2C5A, 2,50V		
4.5	End-of-charge Voltage / Ladeschlussspannung	4.20V±0.05V		
4.6	End-of-charge Current / Ladeschlussstrom	0.02C5A (At CV mode)		
4.7	End-of-discharge Voltage / Entladeschlussspannung	/ 2.50 V		
4.8	Charging Time / Ladezeit	8.0hours (standard charge) 8		
4.9	Continuous Maximum Charge Current / Max. Ladestrom	4000mA 1.5C		
4.10	Continuous Maximum Discharge Current / Max. Dauerlast	25000mA 10C		
4.11	Max Discharge Current Vs. Time / Max. Dauerlast Vs. Zeit	30A > 6 Seconds 40A > 5 Seconds 65A > 1 Seconds ¹		
4.12	Initial Impedance / Innenwiderstand	$<$ 18 m Ω		
4.13	Weight / Gewicht	Approx(约): 45 Gramm		
4.14	Operating temperature / Betreibstemperatur	Charging: 0°C~45°C Discharging: -20°C~60°C		
4.15	Storage temperature / Lagerung Temperatur	-5°C~35°C		
4.16	Storage Humidity / Lagerung - Feuchtigkeit	≤75% RH		

 $^{^1\,}$ Never discharge the battery above $80^\circ\!\text{C}$

4.17	Appearance / Ausseher	Keine K	Without scratch, distortion, contamination and leakage / Keine Kratzer und / oder Beschädigungen an der Zelle und / oder Schrink			
4.18	Standard environmenta	Tempera Humid Atmosp		: 25±2 : 45-75% 86-106 KPA		
4.19	Temperature Dependence of Discharge Capacity @ 0.2C Discharge					
Charge temperature Discharge			e temperatu	re		
25℃		-10℃	0℃	15℃	25℃	40℃
Relative Capacity		50%	80%	90%	100%	100%





5 General Performance

No.	Item	Test Methods and Condition	Criteria
5.1	0.2C Capacity 0.2C	After standard charging, rest battery for 10min, then discharging at 0.2C to voltage 2V, recording the discharging time.	≥300min

5.2	Cycle Life	Constant current 0.5C charge to 4.2V, then constant voltage charge to current declines to 0.01C, rest 10min, constant current 0.5C discharge to 2V, rest 10min. Repeat above steps till continuously discharging capacity Higher than 80% of the Initial Capacities of the Cells	≥300 times
5.3	Capability of keeping electricity	$20\pm5^{\circ}$ C, After standard charging, rest the battery 28days, discharging at 0.2C to voltage 2V, recording the discharging time.	≥240min

6 Environment Performance

No.	Item	Test Methods and Condition	Criteria
6.1	Discharge at high temperature	After standard charging, rest the cells 4h at $60\pm2^{\circ}$ C, then discharging at 1C to voltage 2.50V, recording the discharging time.	≽54min
6.2	Discharge at low temperature	After standard charging, rest the cells for 16h at -20 \pm 2°C, then discharging at 0.2C to voltage 2V, recording the discharging time.	≥210min
6.4	Thermal shock	Put the cells in the oven. The temperature of the oven is to be raised at $5\pm2^{\circ}$ C per minute to a temperature of $130\pm2^{\circ}$ C and remains 30 minutes.	No fire, no smoke

7 Safe Characteristic

No.	Item	Test Methods and Condition	Criteria
7.1	Over charge testing	At 23 ± 5 °C, charging cells with constant current 2C to voltage 5.0V, Stop test till cells temperature 10 °C lower than max temperature.	No smoke or fire
7.2	Over discharge testing	At 23 ± 5 °C, According to the requirements of standard charge, the cells will be discharge to cut-off voltage, then connect with external load of 30 ohm for 24 hours.	No fire, no smoke, no leakage.
7.3	Short-circuit testing	At $23\pm5^\circ\text{C}$, After standard charging, connect cells anode and cathode by wire which impedance less than $80\pm20\text{m}\Omega$, keep 6h.	No smoke or fire

8. CAUTIONS IN USE

To ensure proper use of the battery please read the manual carefully before using it. Handling

- Do not expose to, dispose of the battery in fire.
- Do not put the battery in a charger or equipment with wrong terminals connected.
- Avoid shorting the battery
- Avoid excessive physical shock or vibration.
- Do not disassemble or deform the battery.
- Do not immerse in water.
- Do not use the battery mixed with other different make, type, or model batteries.
- Keep out of the reach of children.

charge and discharge

- Battery must be charged in appropriate charger only.
- Never use a modified or damaged charger.
- Do not leave battery in charger over 24 hours.

. storage

• Store the battery in a cool, dry and well-ventilated area.

. disposal

• Regulations vary for different countries. Dispose of in accordance with local regulations.

9. Battery operation instruction

9.1 Charging

Charging current: Cannot surpass the biggest charging current which in this specification book stipulated.

Charging voltage: Does not have to surpass the highest amount which in this specification book stipulated to decide the voltage $_{\circ}$

Charge temperature: The battery must carry on the charge in the ambient temperature scope which this specification book stipulated \circ

Uses the constant electric current and the constant voltage way charge, the prohibition reverse charges. If the battery positive electrode and the cathode meet instead, can damage the battery.

9.2 Discharging current

The discharging current does not have to surpass this specification book stipulation the biggest discharging current, the oversized electric current electric discharge can cause the battery capacity play to reduce and to cause the battery heat.

9.3 discharge temperature

The battery discharge must carry on in the ambient temperature scope which this specification book stipulated

9.4 Over-discharges

After the short time excessively discharges charges immediately cannot affect the use, but the long time excessively discharges can cause the battery the performance, battery function losing. The battery long-term has not used, has the possibility to be able to be at because of its automatic flashover characteristic certain excessively discharges the condition, for prevented excessively discharges the occurrence, the battery should maintain the certain electric quantity.

9.5 Storing the Batteries

The battery should store in the product specification book stipulation temperature range. If has surpasses above for six months the long time storage, suggested you should carry on additional charge to the battery.

10. Period of Warranty

The period of warranty is one year from the date of shipment. guarantees to give a replacement in case of cells with defects proven due to manufacturing process instead of the customers abuse and misuse.

11. Other The Chemical Reaction

Because batteries utilize a chemical reaction, battery performance will deteriorate over time even if stored for a long period of time without being used. In addition, if the various usage conditions such as charge, discharge, ambient temperature, etc. are not maintained within the specified ranges the life expectancy of the battery may be shortened or the device in which the battery is used may be damaged by electrolyte leakage. If the batteries cannot maintain a charge for long periods of time, even when they are charged correctly, this may indicate it is time to change the battery.

12.Note:

Any other items which are not covered in this specification shall be agreed by both parties.